

Bioconductor – MGED 2003

Sandrine Dudoit Robert Gentleman



Outline

- reproducible research
- annotation and meta-data
- GO more advanced usage



Reproducible Research

- A publication about scientific computing is not scholarship, it is merely an advertisement of scholarship, the scholarship lies elsewhere (Claerbout)
- Electronic journals are largely electronic only in their delivery mechanism. A few trees survive but for the author and the reader little has changed.



Reproducible Research

- most recipients of electronic documents have a computational engine available
- this suggests that we could in fact move (in a structured way) to navigable documents with dynamic content
- these documents would allow the reader to recreate (and modify) the results being reported



Early Work

- Claerbout's lab at Stanford
 - use of Makefiles
- Buckheit and Donoho (1995)
 - plots should be reproducible
- Vince Carey

 Literate Programming

- Duncan Temple Lang
 - Literate programming
 - extensible dynamic docs
- Tony Rossini
 - Literate Data
 Analsysis
- Fritz Leisch
 - Sweave



Compendiums

- we need to provide an entity that contains
 - text: the written content of the article(s)
 - code: computer code that will execute to provide outputs such as tables and graphics
 - data: on which the code operates and about which the text is reporting



Compendiums

- an amalgam of code, data, and text
- delivered as a single object that the user can transform into different outputs
- some outputs
 - papers suitable for publication
 - interim reports
 - long and short versions of articles
 - reports for clients etc.



Compendiums: Proof of Concept

- Sweave is a system for combining text and R code in alternating chunks
- the document looks like LaTeX but with code insterted in a special (but easy to use way)
- the document can be woven to produce a LaTeX document with all code chunks replaced by their outputs



Sweave

\section{Data}

We see an interesting pattern in Figure~\ref{F1} <<F1, fig=TRUE>>= plot(data.x,data.y) @

And so we like it.

- on the left we see a section of an Sweave document
- first, standard LaTeX and then a small code chunk that is R code
- after weaving the code chunk will be replaced by the code to include the plot (which is in eps or pdf)



Compendiums: An Implementation

- the R package system provides a mechanism for both packaging together, data, code and Sweave documents and for distributing these
- with these two tools we have a proof of concept – one can carry out reproducible research with these tools
- I can give you a package that represents a paper and you can run it on your machine to reproduce that paper



Compendiums

- the concept is completely general
- given infrastructural tools (packages, distribution and transformation) any language (ie. Perl or Python) can provide these services



Annotation

- One of the largest challenges in analyzing genomic data is associating the experimental data with the available biological metadata, e.g., sequence, gene annotation, chromosomal maps, literature.
- AND MAKING THAT DATA AVAILABLE FOR COMPUTATION
- Bioconductor provides three main packages for this purpose:
 - annotate (end-user);
 - AnnBuilder (developer)
 - annaffy (end-user will see a name change)



WWW resources

- Nucleotide databases: e.g. GenBank.
- Gene databases: e.g. LocusLink, UniGene.
- Protein sequence and structure databases: e.g. SwissProt, Protein DataBank (PDB).
- Literature databases: e.g. PubMed, OMIM.
- Chromosome maps: e.g. NCBI Map Viewer.
- Pathways: e.g. KEGG.
- Entrez is a search and retrieval system that integrates information from databases at NCBI (National Center for Biotechnology Information).
- if you know of some we should be using please let us know



Important tasks

• Associate manufacturers or in-house probe identifiers to other available identifiers.

E.g.

Affymetrix IDs \rightarrow LocusLink LocusID Affymetrix IDs \rightarrow GenBank accession number.

- Associate probes with biological data such as chromosomal position, pathways.
- Associate probes with published literature data via PubMed (need PMID).



annotate: Versioning

- it is import to keep all version information together with the mappings
- it is important to allow for new mappings to be used when they become available
- there are some interesting challenges and concerns that arise when comparing the strategies of on-line mappings versus compiled mappings



Affymetrix identifier HGU95A chips	~41046_s_at″
LocusLink, LocusID	``9203 <i>''</i>
GenBank accession #	``X95808″
Gene symbol	"ZNF261"
PubMed, PMID	<pre>``10486218" ``9205841" ``8817323"</pre>
Chromosomal location	"X", "Xq13.1"



Annotation data packages

- The Bioconductor project provides annotation data packages, that contain many different mappings to interesting data
 - Mappings between Affy IDs and other probe IDs: hgu95av2 for HGU95Av2 GeneChip series, also, hgu133a, hu6800, mgu74a, rgu34a, YG.
 - Affy CDF data packages.
 - Probe sequence data packages.
- These packages are updated and expanded regularly as new data become available.
- They can be downloaded from the Bioconductor website and also using installDataPackage.
- **DPExplorer**: a widget for interacting with data packages.
- AnnBuilder: tools for building annotation data packages.



- Much of what annotate does relies on matching symbols.
- This is basically the role of a hash table in most programming languages.
- In R, we rely on environments.
- The annotation data packages provide R environment objects containing key and value pairs for the mappings between two sets of probe identifiers.
- Keys can be accessed using the R ls function.
- Matching values in different environments can be accessed using the get or multiget functions.



> library(hgu95av2) > get("41046 s at", env = hgu95av2ACCNUM) [1] "X95808" > get("41046 s at", env = hgu95av2LOCUSID) [1] "9203" > get("41046 s at", env = hgu95av2SYMBOL) [1] "ZNF261" > get("41046 s at", env = hgu95av2GENENAME) [1] "zinc finger protein 261" > get("41046 s at", env = hgu95av2SUMFUNC) [1] "Contains a putative zinc-binding motif (MYM) | Proteome" > get("41046 s at", env = hgu95av2UNIGENE) [1] "Hs.9568"



TEA

- > get("41046 s at", env = hgu95av2CHR) [1] "X"
- > get("41046 s at", env = hgu95av2CHRLOC) X
- -68692698

TAS

> get("41046 s at", env = hgu95av2MAP) [1] "Xq13.1"

> get("41046 s at", env = hgu95av2PMID)

[1] "10486218" "9205841" "8817323"

TAS

 \geq get("41046 s at", env = hgu95av2GO)

"GO:0003677" "GO:0007275" "GO:0016021"



- Instead of relying on the general R functions for environments, new userfriendly functions have been written for accessing and working with specific identifiers.
- E.g. getGO, getGOdesc, getLL, getPMID, getSYMBOL.



```
> getSYMBOL("41046 s at",data="hgu95av2")
  41046 s at
    "ZNF261"
> gg<- getGO("41046 s at",data="hgu95av2")</pre>
> getGOdesc(gg[[1]], "MF")
$"GO:0003677"
"DNA binding activity"
> getLL("41046 s at",data="hgu95av2")
  41046 s at
      9203
> getPMID("41046 s at",data="hgu95av2")
  $"41046 s at"
  [1] 10486218 9205841 8817323
```



annotate: querying databases

The **annotate** package provides tools for

- Searching and processing information from various WWW biological databases
 - GenBank,
 - LocusLink,
 - PubMed.
- Regular expression searching of PubMed abstracts.
- Generating nice HTML reports of analyses, with links to biological databases.



annotate: WWW queries

 Functions for querying WWW databases from R rely on the browseURL function

browseURL("www.r-project.org")

Other tools: HTMLPage class, getTDRows, getQueryLink, getQuery4UG, getQuery4LL, makeAnchor.

• The **XML** package is used to parse query results.



annotate: querying GenBank

www.ncbi.nlm.nih.gov/Genbank/index.html

- Given a vector of GenBank accession numbers or NCBI UIDs, the genbank function
 - opens a browser at the URLs for the corresponding GenBank queries;
 - returns an **XMLdoc** object with the same data.

http://www.ncbi.nih.gov/entrez/query.fcgi?tool=bioconductor&cmd=Search&db=Nucleotide&term=X95808

genbank(1430782,disp="data",
 type="uid")



annotate: querying LocusLink www.ncbi.nlm.nih.gov/LocusLink/

 locuslinkByID: given one or more LocusIDs, the browser is opened at the URL corresponding to the first gene.

locuslinkByID("9203")

http://www.ncbi.nih.gov/LocusLink/LocRpt.cgi?I=9203

• **locuslinkQuery**: given a search string, the results of the LocusLink query are displayed in the browser.

locuslinkQuery ("zinc finger") <u>http://www.ncbi.nih.gov/LocusLink/list.cgi?Q=zinc finger&ORG=Hs&V=0</u>

• getQuery4LL.



annotate: querying PubMed www.ncbi.nlm.nih.gov

- For any gene there is often a large amount of data available from PubMed.
- The **annotate** package provides the following tools for interacting with PubMed
 - pubMedAbst: a class structure for PubMed abstracts in R.
 - pubmed: the basic engine for talking to PubMed (pmidQuery).



annotate: pubMedAbst class

Class structure for storing and processing PubMed abstracts in R

- pmid
- authors
- abstText
- articleTitle
- journal
- pubDate
- abstUrl



annotate: high-level tools for querying PubMed

- pm.getabst: download the specified PubMed abstracts (stored in XML) and create a list of pubMedAbst objects.
- pm.titles: extract the titles from a list of PubMed abstracts.
- pm.abstGrep: regular expression matching on the abstracts.



annotate: PubMed example

pmid <-get("41046_s_at", env=hgu95aPMID)
pubmed(pmid, disp="browser")</pre>

http://www.ncbi.nih.gov/entrez/query.fcgi?tool=bioconductor&cmd=Retrieve&d b=PubMed&list_uids=10486218%2c9205841%2c8817323

```
absts <- pm.getabst("41046_s_at",
base="hgu95a")
```

pm.titles(absts)

pm.abstGrep("retardation",absts[[1]])



annotate: PubMed example

R RGui - [R Console]									
R File Edit Misc Packages Windows Help	_ B ×								
Slot "articleTitle": [1] "Prediction of the coding sequences of unidentified human genes. VII. The complete sequences of 100 new cDNA clones from brain v	which can\$								
Slot "journal": [1] "DNA Res"									
Slot "pubDate": [1] "Apr 1997"									
Slot "abstUrl": [1] "No URL Provided"									
[[3]] An object of class "pubMedAbst" Slot "authors": [1] "S M SM van der Maarel" "I H IH Scholten" "I I Huber" "C C Philippe" "R F RF Suijkerbuijk"									
[6] "S S Gilgenkrantz" "J J Kere" "F P FP Cremers" "H H HH Ropers"									
Slot "abstText": [1] "In several families with non-specific X-linked mental retardation (XLMR) linkage analyses have assigned the underlying gene de:	fect to t\$								
Slot "articleTitle": [1] "Cloning and characterization of DXS6673E, a candidate gene for X-linked mental retardation in Xq13.1."									
Slot "journal": [1] "Hum Mol Genet"									
Slot "pubDate": [1] "Jul 1996"									
Slot "abstUrl": [1] "No URL Provided"									
> pm.titles(absts) [[1]]									
 [1] "Cloning and mapping of members of the MYM family." [2] "Prediction of the coding sequences of unidentified human genes. VII. The complete sequences of 100 new cDNA clones from brain to be a sequence of 100 new cDNA clones from bra	\$ which can\$								
[3] "Cloning and characterization of DXS6673E, a candidate gene for X-linked mental retardation in Xq13.1."	ş								
<pre>> pm.abstGrep("retardation",absts[[1]]) [1] TRUE FALSE TRUE</pre>	_								
	•								
P 151. A Language and Environment	Þ								



annotate: PubMed HTML report

• The new function pmAbst2HTML takes a list of pubMedAbst objects and generates an HTML report with the titles of the abstracts and links to their full page on PubMed.

```
pmAbst2HTML(absts[[1]],
    filename="pm.html")
```

虃Bi			bstract								<u>- 🗆 ×</u>
File	Edit	View C	Go Com	municat	or Help	1					
	dack.	Forward	3. Reload	A Home	🥭 Search	My. Netscape	d Print	💕 Security	🔕 Shop	Stop	N
	≰ 🕻 Book	marks 🤳	Location:	file:///C /9	andrine/Cu	rrent/Talks/B	:MB003/p	m.html			💌 🍘 What's Related
	Google	e 🖳 San	drine Dudoit	🖳 Wel	come to Bio	c 🖳 PH 2	240D - Spri	n 🖳 Grou	p In Biosta	🖳 Berkeley Progra	🖳 Home Page, Stat
				Bio	Con	duct	or A	Abstr	act	List	<u>_</u>

	Publication Date
Conditional targeting of the DNA repair enzyme hOGG1 into mitochondria.	Nov 2002
Inter-individual variation, seasonal variation and close correlation of OGG1 and ERCC1 mRNA levels i full blood from healthy volunteers.	ⁱⁿ Sep 2002
A limited association of OGG1 Ser326Cys polymorphism for adenocarcinoma of the lung	May 2002
Protection of human lung cells against hyperoxia using the DNA base excision repair genes hOgg1 and Fpg.	Jul 2002
The human OGG1 DNA repair enzyme and its association with orolaryngeal cancer risk.	Jul 2002
Human OGG1 undergoes serine phosphorylation and associates with the nuclear matrix and mitotic chromatin in vivo.	Jun 2002
hOGG1 Ser(326)Cys polymorphism and modification by environmental factors of stomach cancer risk i <u>Chinese.</u>	in Jun 2002
Association of the hOGG1 Ser326Cys polymorphism with lung cancer risk.	Apr 2002
Reciprocal "flipping" underlies substrate recognition and catalytic activation by the human 8-oxo-guanine DNA glycosylase.	Mar 2002
Expression of 8-oxoguanine DNA glycosylase is reduced and associated with neurofibrillary tangles in Alzheimer's disease brain.	Jan 2002
Structure and chromosome location of human OGG1.	Month 1999
Expression and differential intracellular localization of two major forms of human 8-oxoguanine DNA glycosylase encoded by alternatively spliced OGG1 mRNAs.	May 1999
Genetic polymorphisms and alternative splicing of the hOGG1 gene, that is involved in the repair of 8-hydroxyguanine in damaged DNA.	Jun 1998
Augmented expression of a human gene for 8-oxoguanine DNA glycosylase (MutM) in B lymphocytes of the dark zone in lymph node germinal centers.	Nov 1997
Opposite base-dependent reactions of a human base excision repair enzyme on DNA containing 7,8-dihydro-8-oxoguanine and abasic sites <u>.</u>	Oct 1997
Molecular cloning and functional expression of a human cDNA encoding the antimutator enzyme 8-hydroxyguanine-DNA glycosylase.	Jul 1997
Cloning and characterization of hOGG1, a human homolog of the OGG1 gene of Saccharomyces	Jul 1997

pmAbst2html
function from
annotate package

pm.html



annotate: analysis reports

- A simple interface, <u>ll.htmlpage</u>, can be used to generate an HTML report of analysis results.
- The page consists of a table with one row per gene, with links to LocusLink.
- Entries can include various gene identifiers and statistics.

BioConductor Gene Listing

Golub et al. data, genes with permutation maxT adjusted p-value < 0.01

Locus Link Genes

LocusID	Gene name	Chromosome	ALL mean	AML mean	t-statistic	raw p-value	adj p-value
<u>91</u>	X95735_at	7	-0.295	1.59	-10.6	2e-05	2e-05
71	M27891_at	20	-0.81	2.08	-9.78	2e-05	2e-05
<u>84</u>	M55150_at	15	0.488	1.24	-8.03	2e-05	0.00014
<u>)67</u>	M16038_at	8	-0.284	1.1	-7.98	2e-05	0.00016
<u>34</u>	 L09209_s_at	11	-0.162	1.36	-7.97	2e-05	2e-04
2 <u>9</u>	M31523_at	19	0.855	-0.391	7.55	2e-05	5e-04
2 <u>8</u>	X74262_at	1	0.869	-0.565	7.42	2e-05	0.00078
<u>.55</u>	Z15115_at	3	1.94	0.945	7.35	2e-05	0.001
<u>999</u>	 L47738_at	5	0.734	-0.779	7.31	2e-05	0.00114
<u>502</u>	 U22376_cds2_s_at	6	1.86	0.294	7.28	2e-05	0.00116
51 <u>08</u>	HG1612-HT1612_at	1	1.91	0.888	7.11	2e-05	0.0017
		1	0.431	-0.771	7.08	2e-05	0.0018
<u>925</u>	 L41870_at	13	-0.438	-1.3	7.08	2e-05	0.0018
<u>6</u>		NA	-0.097	-1.07	7.07	2e-05	0.0018
<u>30</u>	X51521_at	6	1.92	1.07	7.06	2e-05	0.00186
) <u>56</u>	U50136_ma1_at	5	0.71	1.51	-6.97	2e-05	0.00232
741	Y12670_at	1	-0.167	0.892	-6.96	2e-05	0.00238
2 <u>03</u>	X74801_at	1	0.611	-0.183	6.95	2e-05	0.00238
<u>76</u>	Y00787_s_at	4	-0.371	2.32	-6.87	2e-05	0.00288
<u>09</u>	J05243_at	9	0.413	-0.982	6.86	2e-05	0.00288
<u>25</u>	 U26266_s_at	19	-0.209	-1.16	6.85	4e-05	0.00294
<u>05</u>	 U82759_at	7	-0.64	0.504	-6.82	2e-05	0.00306
<u>5</u>	 M23197_at	19	-0.881	0.354	-6.79	2e-05	0.0033
<u>09</u>	 M63138_at	11	1.21	2.12	-6.77	2e-05	0.00344
<u>55</u>	M12959_s_at	14	1.13	0.132	6.76	2e-05	0.00352
7	X62654_ma1_at	12	0.0513	1.33	-6.76	2e-05	0.00352
<u>41</u>	X07743_at	2	-0.959	0.535	-6.74	2e-05	0.00378
<u>0465</u>	M31211_s_at	12	0.108	-0.953	6.71	2e-05	0.00404
<u>36</u>	U62136_at	8	-0.163	-0.92	6.68	2e-05	0.00428
<u>560</u>	X15949_at	4	-0.541	-1.33	6.61	2e-05	0.00492
55	TT22044 -+	Чл	0.026	n 950	K K1	2- 05	0.00402

11.htmlpage
function from
annotate
package

4

genelist.html

ſ



What is GO?

- The Gene Ontology Consortium coordinates the development and refinement of GO
- GO is a set of three ontologies for gene products
 - molecular function
 - cellular component
 - biological process



GO

- the relationship between gene products and BP, CC, MF are all many to many
- a child term may have one or more parent terms
- transmembrane receptor protein-tyrosine kinase is child of both transmembrane receptor and protein tyrosine kinase



GO Parent-Child

- the relationship between a parent and a child term can be either an *is-a* relationship or a *part-of* relationship
- a mitotic chromosome is a chromosome
- a telomere is a part-of a chromosome
- the child term is more specific than the parent term



GO Graphs

- GO itself has no reference to genes
- GO specifies a terminology and the relationships between terms
- each GO term is associated with a single node (so I will use the words term and node interchangeably) in the DAG



GO and Genes

- so GO as described above is a set of terms
- as such it can be used as the basis for searching relevant literature (McCray *et al*)
- but its real power comes from the annotation of specific genes and gene products at the different terms
- this is carried out by many organizations using criteria proposed by GO



GO and Genes

- a gene is annotated at one or more terms
- for each term the annotation must be supported by evidence and the evidence code is available (e.g)
 - TAS: traceable author statement
 - IEP: inferred from expression pattern
 - ISS: inferred from sequence similarity
- and many others



Data

- as part of Bioconductor we proved a GO package which has all the GO specific data
 - terms and relationships
 - some whole species data
- for each instrument (chip) we provide chip specific data
 - maps from the probes to GO terms
 - counts of probes per GO term + children
- constantly evolving and being updated



GO Data

- for any gene obtain the most specific
 GO labels that gene is annotated at
- using these terms and the GO structure obtain the graph that has nodes representing those terms and all parents and edges for all child parent relationships
- this is called the *induced GO graph* or just the GO graph
- BP, CC and MF all induce different graphs

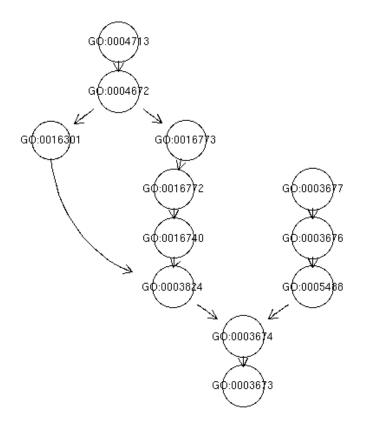


ABL 1

- ABL1 has Affymetrix identifier 1635_at
- this is annotated at GO:0004713 protein tyrosine kinase

GO:0003677 DNA binding

 we then use the GO structure to produce the plot





Analysis: What Can We Do?

- we can use GO to provide annotations for lists or clusters of genes
- we can use GO to provide sets of genes with specific properties (or relationships)
- We can define distances between GO terms using the graph structure
- we can define distances between genes using GO and other data



- ALL experiment, 93 patients (courtesy Ritz, Foa, Chiaretti)
- selected genes that could differentiate three groups, ALL1/AF4, BCR/ABL, NEG
- this yielded 136 probes and 129 unique LocusLink ids of these 90 have GO MF annotation
- are there MF terms that are over represented in this list of genes?



- for the 129 genes there were a total of 192 MF terms in the induced graph
- each of these categories had probes annotated at it (spread from 1 to 9478; 37 had 10 or fewer probes)

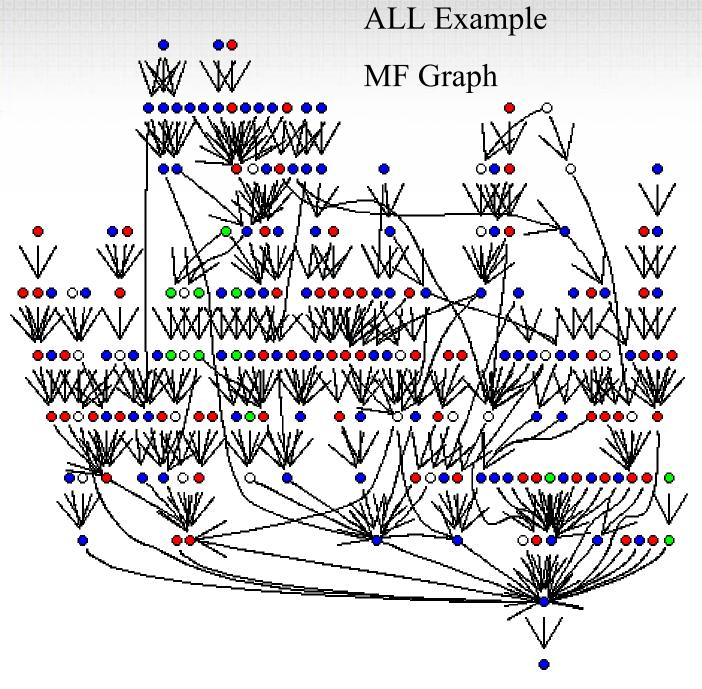


- for each GO node the set of probes annotated at that node was determined
- for each probe the group (ALL1/AF4, BCR/ABL, NEG) with the highest mean was determined
- finally the group that had the most "highest means" was determined



- the induced MF graph was plotted
- nodes were colored as follows:
 - ALL1/AF4: red (66)
 - BCR/ABL: blue (91)
 - NEG: green (11)
 - no winner: white (24)







Relating Terms to Gene Lists

- suppose that we have a list of n interesting genes (derived in any old way)
- for each GO term (in each ontology) we can ask whether the genes in the list are over-represented at that node
- this question can also be phrased in terms of a test of homogeneity (2-way table)



Terms to Gene Lists

- consider all genes assayed (or all genes expressed may be more relevant), N
- we have an urn with N balls, n of them are white (the interesting ones) and N-n are black
- for a GO term we have k genes annotated at that term
- this is like k draws from the Urn and we ask whether we got more white balls than expected (x=number of white balls)



Terms to Gene Lists

- this is simply a Hypergeometric calculation
- issues:
 - multiple testing
 - lack of independence: genes are annotated at parents and children
 - can we (should we) take account of the GO hierarchy?
 - GO terms with too many genes (not specific)
 - GO terms with too few genes (not interesting)
 - shouldn't the genes all be interesting in the same way?

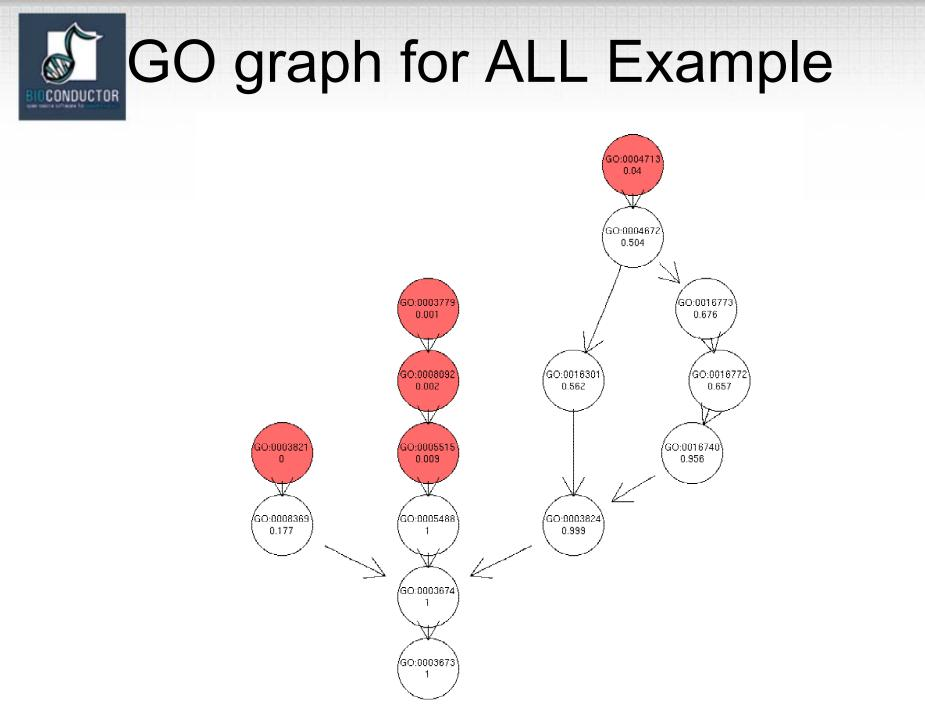


- for each MF category a Hypergeometric test was performed
- N=6422, n=90, for each term we found the number of unique LocusLink Ids annotated at that term were determined (this was k)
- 8 nodes with p< 0.01 and 30 nodes with p<0.05
- we will explore the 8 nodes



ALL: 8 GO Terms

TERM	DESCRIPTION	k	x	p-value
GO:0005515	protein binding	800	22	0.0012
GO:0003821	class II major histocompatibility complex antigen	9	5	6e-8
GO:0003779	actin binding	111	7	9e-4
GO:0008092	cytoskeletal protein binding	155	8	0.0014
GO:0004601	peroxidase	20	3	0.0026
GO:0016684	oxidoreductase, acting on peroxide as acceptor	20	3	0.0026
GO:0045012	MHC class II receptor	4	2	0.0011
GO:0005095	GTPase inhibitor	6	2	0.0028





Using the GO Structure

- notice that the sequence 3779->8092->5515
- has decreasing p-values
 .001 -> .002 -> .009
- evidence: 7/111; 8/155; 22/800
- how do we interpret this?
- set up as a series of nested 2 by 2 tables we might make some progress (log-rank)



Clustering and GO

 another way to view the previous test is as a two-way table and a test of homogeneity

Node\Interesting	YES	NO	Total
YES	5	4	9
NO	85	6328	6413
Total	90	6332	6422

• p-value=5e-8



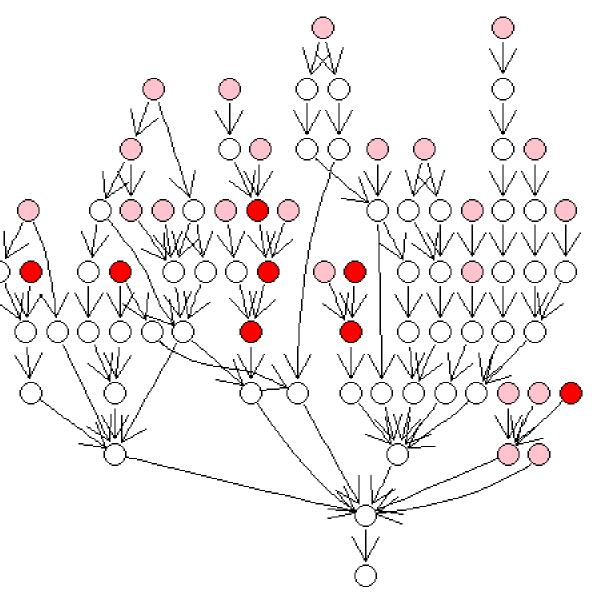
The induced GO graph for all nodes with p < 0.05.

Nodes are colored:

red: p < 0.01

pink: p < 0.05

white: all others

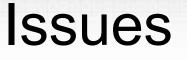




Using the GO Structure

- do we take that as stronger evidence in favor of an interesting effect than if there was no gradient?
- what about the child-parent relationships, are *is-a* and *has-a* important?
- are we happier if at least one of the *is-a* children show a similar effect?





- it will be important in some contexts to account for and adjust for the evidence on which an annotation was based
- for example if exploring sequence similarity as it relates to function all ISS based annotations should be excluded



Conclusions

- GO and the various collaborators have provided a very rich data set which has the potential to add meaning to data analyses
- there are a number of ways of using this data and it is not yet clear which will be most beneficial
- it is clear that we need better tools for working with the data



Acknowledgements

- Vincent Carey
- Steve North
- Emden Gansner
- Debby Swayne
- Duncan Temple Lang
- Sabina Chiaretti
- J. Ritz

- Jeff Gentry
- Jianhua Zhang
- Denise Scholtens
- Beiying Ding
- Elizabeth Whalen
- Cheng Li
- R. Foa